Facilities Management

FM Key Performance Indicators



May 15, 2017

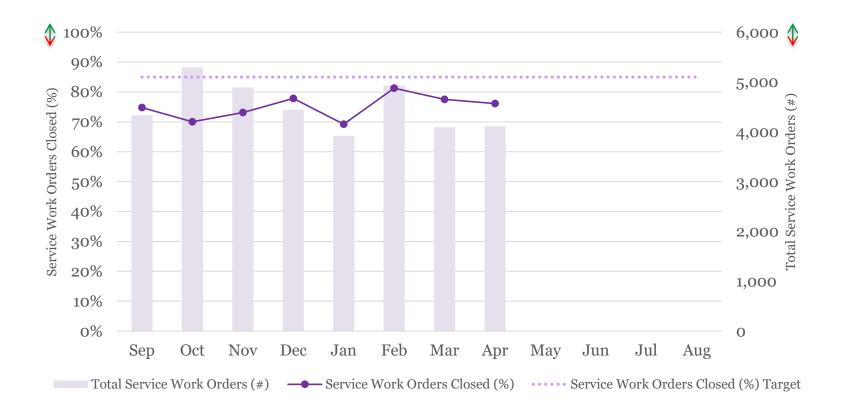
Facilities Management Key Volume Indicators

Key Volume	FM	Change	Evanston	Chicago	
Full Time Equivalent (FTE)	346	+2	283	63	
Acres	296	0	281	15	
Buildings	222	+9	206	16	
Square Feet	14.7M	+2.3M	10.5M	4.2M	
Number of Open Projects	80	-1	61	19	
Design	27	+1	18	9	
Construction	21	-2	17	4	
Punchlist	8	+3	8	0	
Closeout	24	-3	18	6	
Value of Open Projects	\$2.4B	+\$0.3B	\$1.8B	\$0.6B	
Design	\$0.6B	+\$0.1B	\$0.5B	\$0.1B	
Construction	\$1.2B	+\$0.1B	\$0.7B	\$0.5B	
Punchlist	\$0.4B	+\$0.1B	\$369.8M	\$0.0M	
Closeout	\$0.2B	-\$0.1B	\$190.4M	\$29.9M	
Work Orders Per Reporting Month	5,706	-7.2%	4,233	1,473	
Work Orders Per Rolling 12 Months	73,179	+0.3%	55,241	17,938	
Operations and Maintenance	\$57M	0	\$41M	\$16M	

Key Performance Indicators

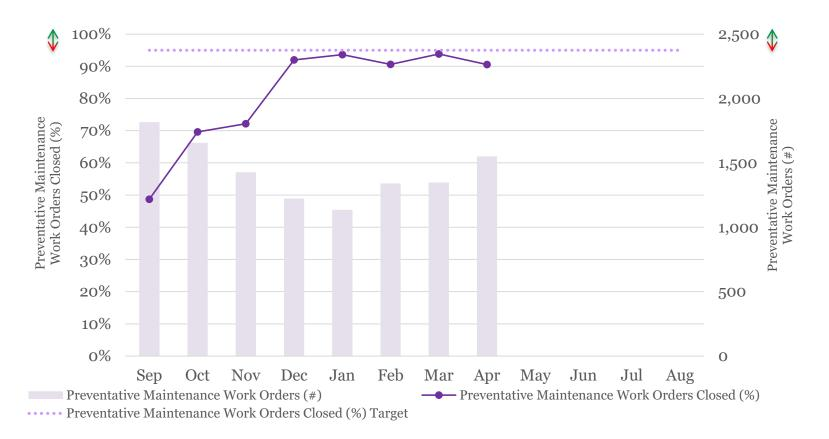
Slide #	KPI Description	Annual Goal	Apr-17 Goal	Actual	Trend
3	SD1. Service Request Closure	85%	85%	😢 76%	😢 -2%
4	SD2. Preventative Maintenance Closure	95%	95%	🔇 91%	🔇 -3%
5	SD3. Rework	<10%	<10%	0 11%	8 5%
6	SD4. Proactivity: FM-Identified Work Orders	25%	25%	30%	😢 -2%
7	LO1. Common Space Program	5%	1.9%	0 1.3%	0.0%
8	LO2. Facilities Connect Implementation	100%	27%	0 22%	9 %
9	LO3. Engagement: Sustainability Outreach	12%	1%	🔇 -6%	🔇 -4%
10	CE1. Energy Use Intensity (kBtu/SF)	-5%	-5%	1.0%	0%
11	CE2. Recordable Injury Incident Rate	5.60	6.07	🕑 3.49	0.49
12	CE3. Injury-Related Lost Workday Rate	2.70	2.70	🕑 1.74	0 -0.25
13	CE4. Waste Diversion Rate	38%	38%	4 3%	4 %
14	CE5. Overtime	10%	14%	🕑 12%	0%
15	CE6. Minority, Female and Local Business Enterprise Use	15%	15%	2 5%	25%
16	CE7. Evanston Resident Employment	5%	5%	🔇 2%	0%
17	F1. Capital Project Cash Flow Execution	+/-2%	+/-2%	😢 -6%	1%
18	F2. Operating Budget Execution	+/-1%	+/-1%	-1%	0%
19	F3. Utility Commodity Budget Execution	+/-5%	+/-5%	1%	2%

SD1. Service Request Closure



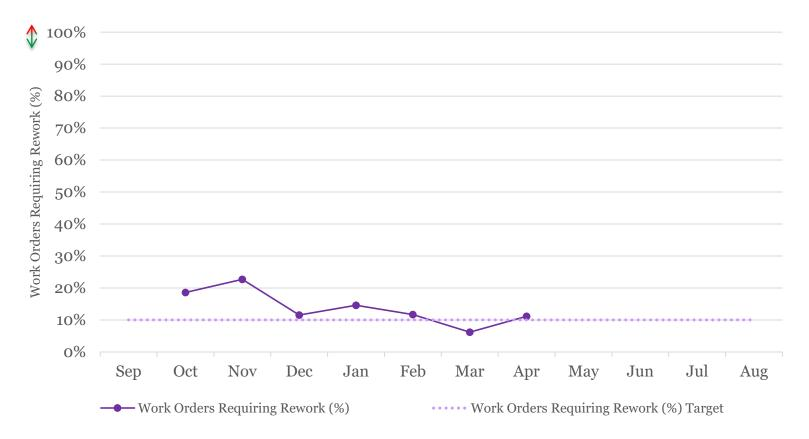
- KPI goal is to close 85% of service work orders within 30 days (excluding project-related work orders)
- f(staffing, contracted services, seasonal work order volume variations, closeout procedures, service provider productivity, parts/material availability, accessibility of work areas/equipment)
- Initiatives: increase functionality of mobile technology; plan and schedule work order assignments including estimator and kitter functions; adjust staffing levels to reflect workload; increase service provider productivity rates
- FM Leader: James McKinney and Nadia Jackson

SD2. Preventative Maintenance Closure



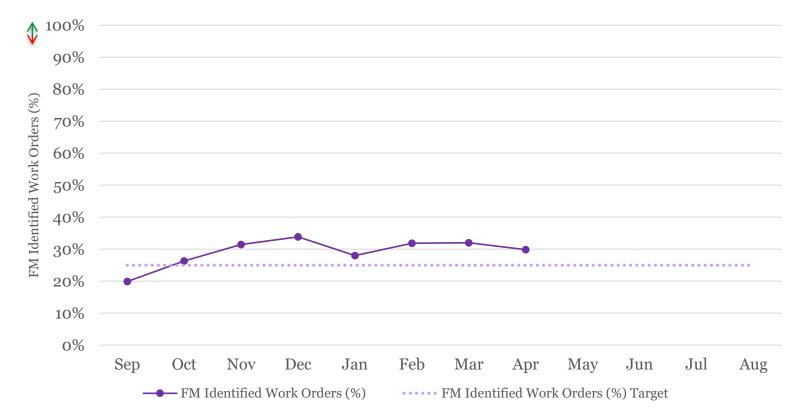
- KPI goal is to close 95% of Preventative Maintenance work orders within 30 days
- f(staffing, contracted services, seasonal work order volume variations, closeout procedures, service provider productivity)
- Initiatives: plan and schedule preventative maintenance work assignments; revise task instructions; optimize recurring task frequencies; expand equipment inventory; adjust staffing levels to reflect workload
- FM Leader: James McKinney and Nadia Jackson

SD3. Rework



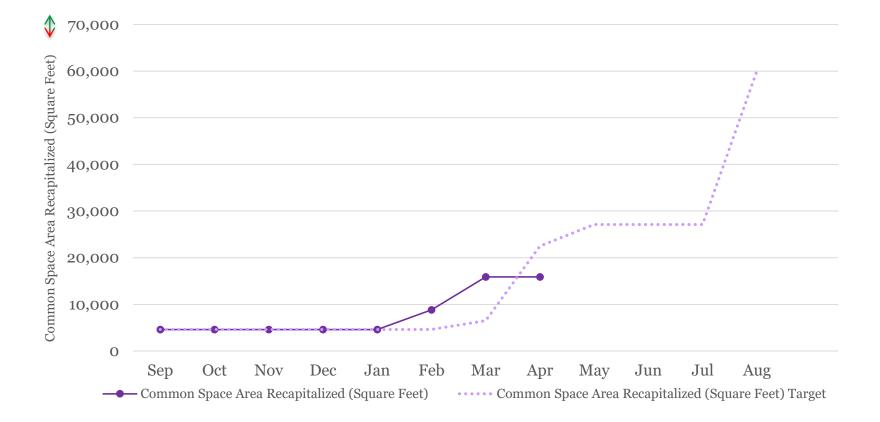
- KPI goal is to have fewer than 10% of inspected Preventative Maintenance, Corrective Maintenance and Service Call work orders require corrective rework
- f(staffing, quality of work performed, clarity of task instructions)
- Initiatives: decrease volume of contracted services; revise task instructions; institute a quality control and quality assurance program; expand service provider training programs; increase functionality of mobile technology
- FM Leader: James McKinney and Nadia Jackson

SD4. Proactivity: FM-Identified Work Orders



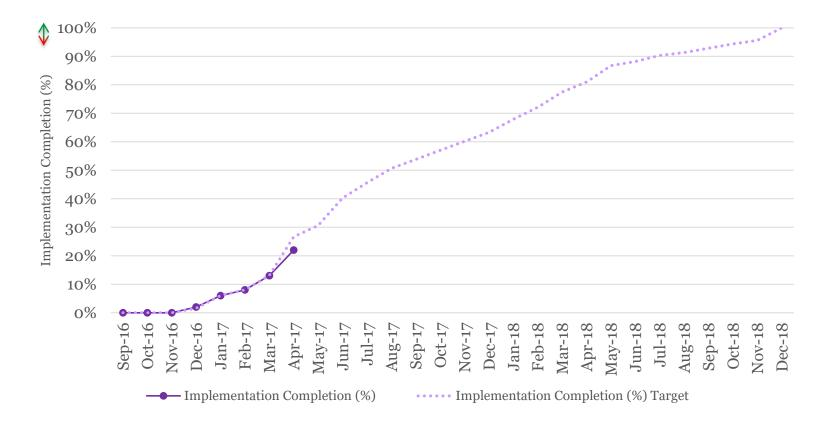
- KPI goal is that at least 25% of corrective work orders are identified by Facilities Management Staff, as a measure of proactivity
- f(staffing, functionality of mobile technology, training)
- Initiatives: expand commissioning and preventative maintenance programs; institute quality assurance and quality control programs; increase functionality of mobile technology; implement a zone service model
- FM Leader: James McKinney and Nadia Jackson

LO1. Common Space Program



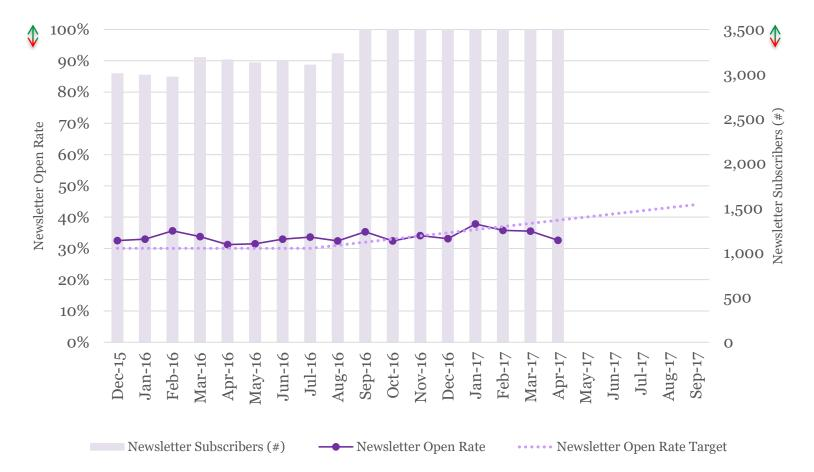
- KPI goal is to recapitalize 5% of common spaces per year, which represents 55,000 square feet in FY17
- f(funding availability, project staffing, efficient decision making, accessibility to work areas)
- Initiatives: recapitalization of campus spaces
- FM Leader: Carrie West

LO2. Facilities Connect Implementation



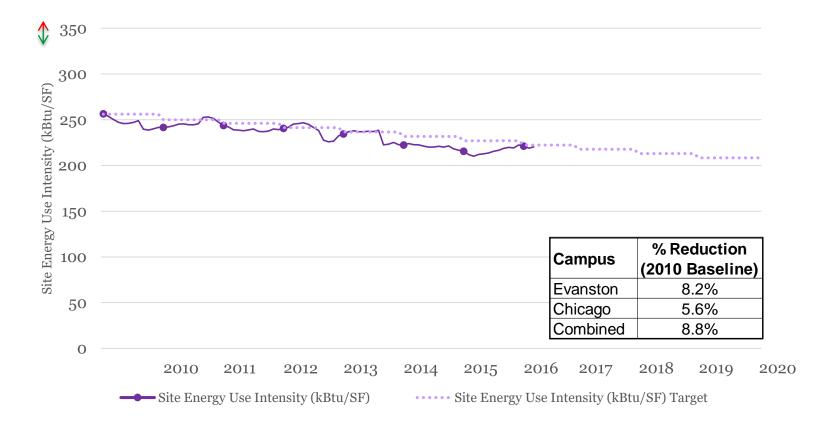
- KPI goal is to complete 100% of project milestones
- f(stakeholder engagement, staffing, business process, IT capabilities, communication, effective decision making)
- Initiatives: implement new integrated workplace management software; develop and implement process improvement; utilize effective project management methodology
- FM Leader: Liz Schaps

LO3. Engagement: Sustainability Outreach



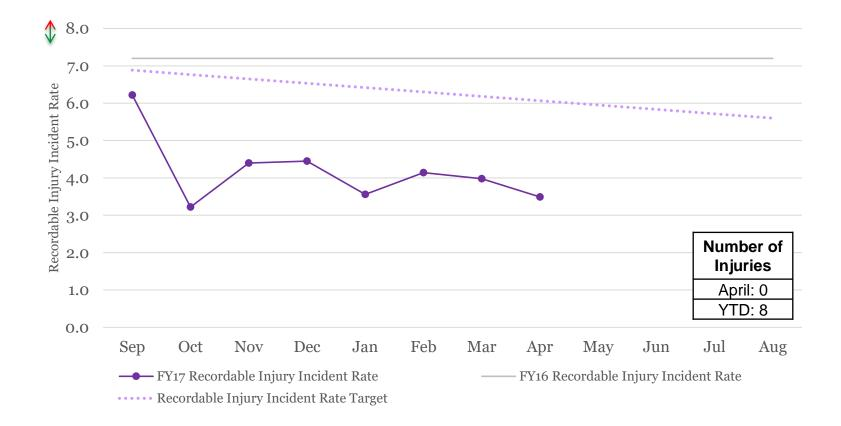
- KPI goal is to increase newsletter open rate by 12% annually (1% per month), as a measure of content quality (perceived newsletter quality and value to subscribers, readers interest)
- Initiatives: actively promote newsletter; assess readers interest; increase relevance to readers
- FM Leader: Kathia Benitez

CE1. Energy Use Intensity



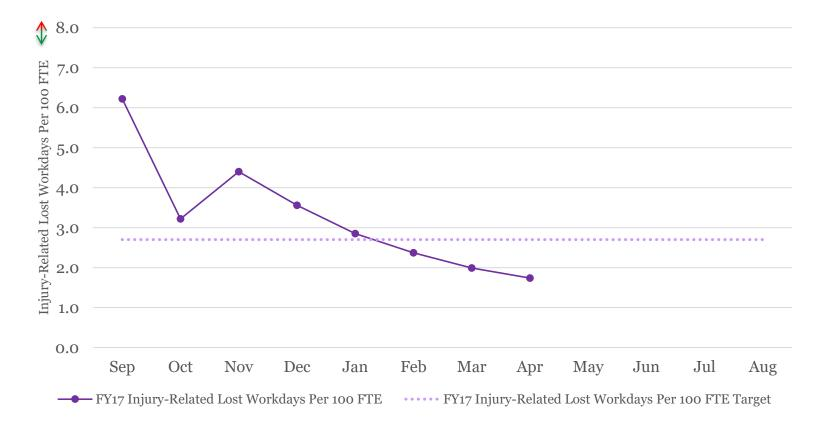
- KPI goal is to reduce the energy use intensity (EUI) by 20% by 2020
- f(occupant behavior, design, construction, technology, operations, weather)
- Initiatives: engage occupants; formalize design specifications; perform retro-commissioning; physically audit space for improvement
- FM Leader: Kathia Benitez

CE2. Recordable Injury Incident Rate



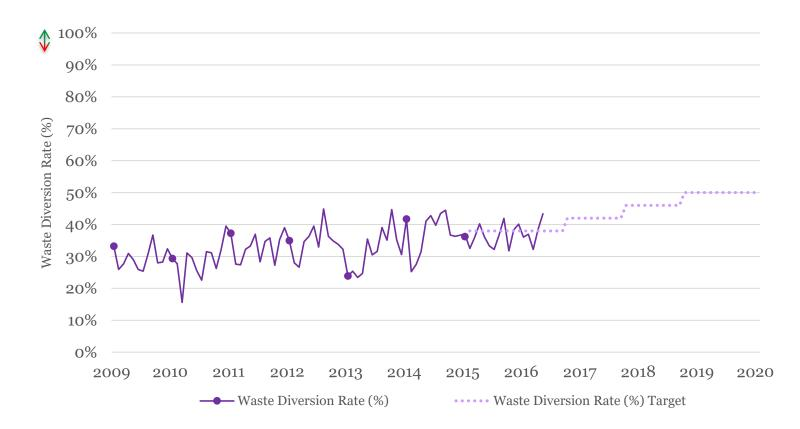
- KPI goal is to reduce OSHA Recordable Injury Incident Rate by 20% from prior year rate of 7.0 to 5.6
- f(equipment, training, behavior, personal protective equipment use)
- Initiatives: inspect equipment and environment; manage personal protective equipment inventory; track personal protective equipment use; train staff; enact monthly safety talks
- FM Leader: Steve Kindrick

CE3. Injury-Related Lost Workday Rate



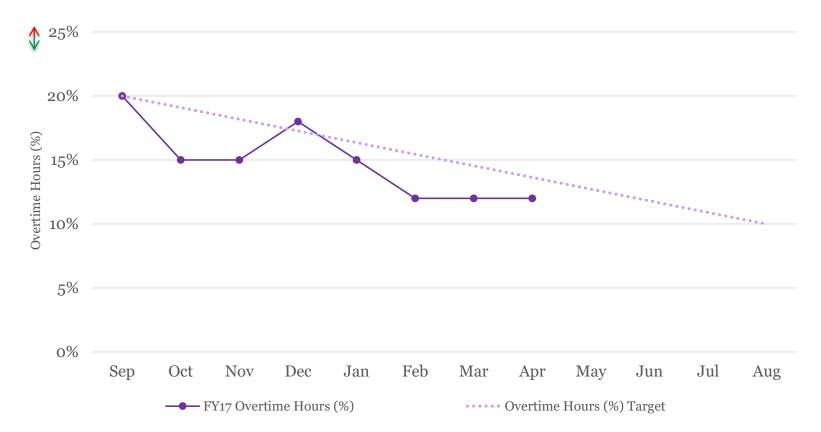
- KPI goal is to achieve an injury-related lost workday rate of less than 2.7 lost workdays (days away, restricted, or transferred) per 100 full time employees
- f(equipment, training, behavior, personal protective equipment use)
- Initiatives: inspect equipment and environment; manage personal protective equipment inventory; track personal protective equipment use; train staff; enact monthly safety talks
- FM Leader: Steve Kindrick

CE4. Waste Diversion Rate



- KPI goal is a 50% diversion rate by 2020 over 2009 baseline (2% increase in 2017)
- f(occupant behavior purchasing, reuse, recycling, diversion, market availability of diversion services)
- Initiatives: audit waste; promote landfill diversion via new resource conversation working group, identify new landfill diversion opportunities; train occupants on recycling
- FM Leader: Kathia Benitez

CE5. Overtime



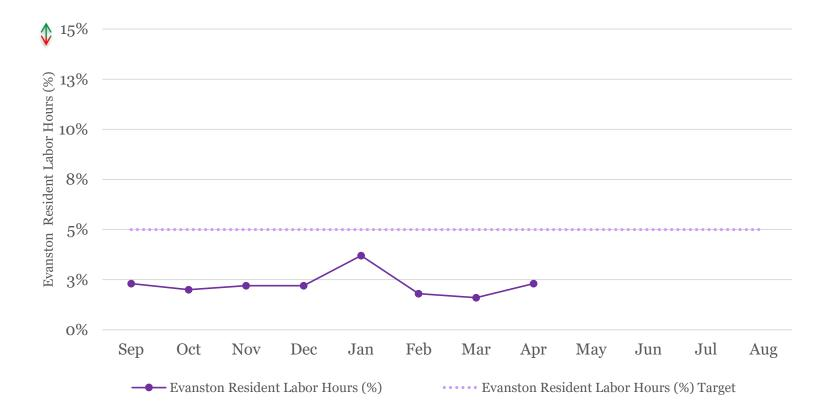
- KPI goal is to decrease service provider overtime rates to 10% of the total labor hours worked
- f(staffing, contracted services, service provider productivity, planning and scheduling of work, accessibility of work areas/equipment, emergency work, off hours project and special event support)
- Initiatives: adjust staffing levels to reflect workload levels; supplement staff levels through temporary staff hires and contracted services; increase service provider productivity; plan and schedule work order assignments; adjust shift schedules to improve campus coverage
- FM Leader: Steve Kindrick

CE6. Minority, Female and Local Business Enterprise Use



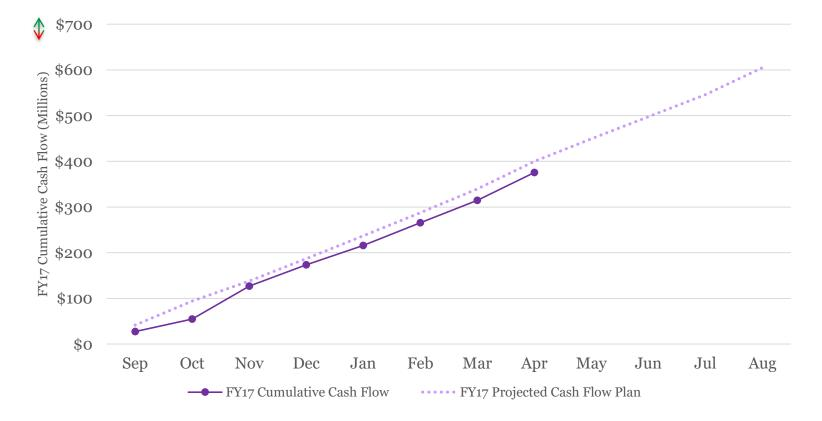
- KPI goal is to increase Minority, Female and Local Business Enterprise work on campus to 15% of contracts awarded on projects over \$25,000
- f(contract, bid, qualifying vendor availability in marketplace)
- Initiatives: implement new software system; train and educate Project Managers & Contractors; collaborate with Director of Diversity; explore marketplace for new vendors to engage
- FM Leader: Liz Schaps

CE7. Evanston Resident Employment



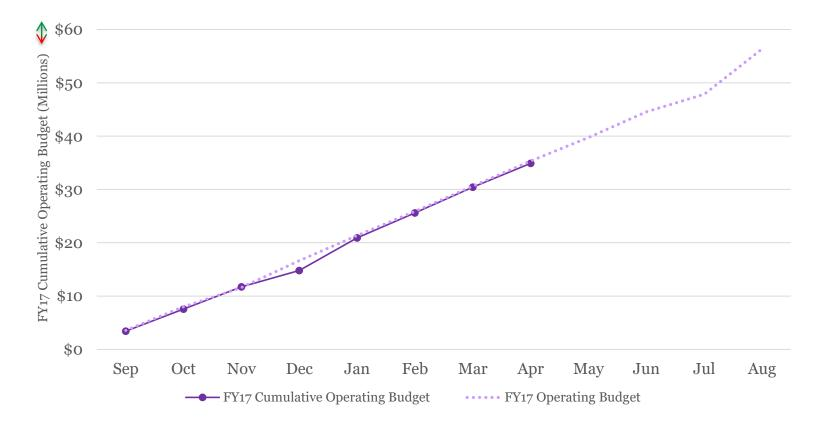
- KPI goal is 5% of total construction labor hours on qualifying campus projects greater than \$1,000,000
- f(project qualification, labor market, demand for labor hours, City of Evanston partnership, qualifying Contractor participation)
- Initiatives: implement new software system; train and educate Project Managers & Contractors; collaborate with Director of Diversity
- FM Leader: Liz Schaps

F1. Capital Project Cash Flow Execution



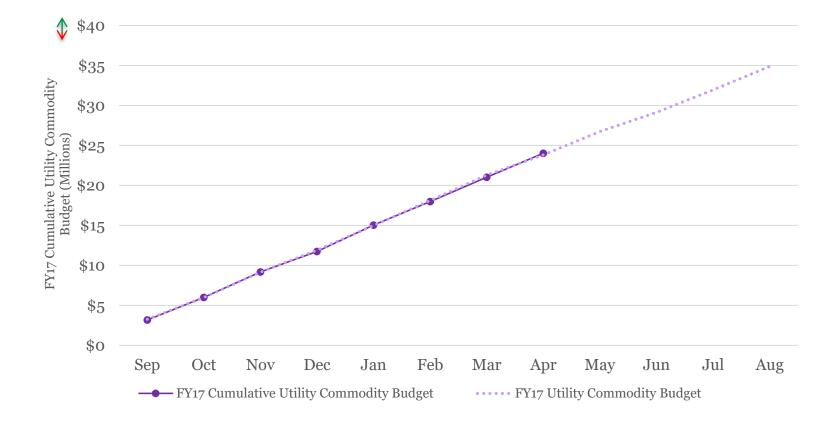
- KPI goal is to spend capital at a rate of +/-2% of committed capital cash flow plan
- f(timely contractor invoicing, unforeseen project conditions, accurate budgeting, scope changes, weather, institutional prioritization, accessibility to work areas/equipment)
- Initiatives: develop and implement process improvement; improve accuracy of cash flow plan; drive timely contractor invoicing; improve reporting; establish and execute project manager cash flow plan
- FM Leader: Liz Schaps

F2. Operating Budget Execution



- KPI goal is to spend operating expenses at a rate of +/- 1% of budget
- f(accurate budgeting, labor rates, material costs, campus growth, unanticipated repairs; accessibility to work areas/equipment)
- Initiatives: develop and implement process improvement; improve reporting; adhere to preventative maintenance plan; manage overtime expenses
- FM Leader: Liz Schaps

F3. Utility Commodity Budget Execution



- KPI goal is to manage utility commodity expenses at a rate of +/- 5% of budget
- f(accurate budgeting, utility commodity costs, campus growth, usage)
- Initiatives: adhere to sourcing strategy; improve reporting
- FM Leader: Liz Schaps